

PHST audiovestibular medicine recruitment – final assessment score distribution

The graphs within this document show the distribution of interview scores for PHST recruitment since 2015.

The scores are recorded for each candidate attending an interview, including those that were found not to be appointable.

All scores here have been rounded to the nearest whole number; and only those candidates who received both a score for their submitted application form and performance at interview have been included here. See the pages below for the number of candidates, including the percentage of those deemed appointable and non-appointable, interviewed in each round of recruitment; the range of scores obtained and the mean and median scores achieved across all candidates.

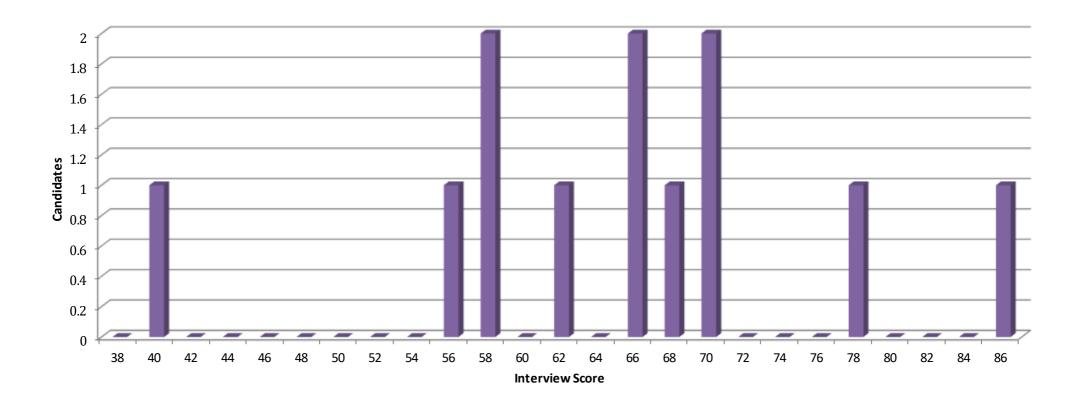
Where details for a specific year or round are not included, this should be taken to mean that the specialty was not participating in a particular round, had not yet joined the nationally-coordinated recruitment process, or there were an insufficient number of candidates to display scores.



The graph below shows the distribution of final assessment scores awarded to **audiovestibular medicine** candidates assessed at interview in PHST 2024 ST3 recruitment round 1.

All scores here have been rounded to the nearest whole number; and only those candidates who received both a score for their submitted application form and performance at interview have been included here.

The number of applicants receiving a full assessment and final score was 12; the split of appointable vs not-appointable assessments was 75%: 25%. Scores ranged from 39.5 – 85.9 (min and max possible were 16-100). Mean and median averages achieved were 65.06 and 65.85 respectively.

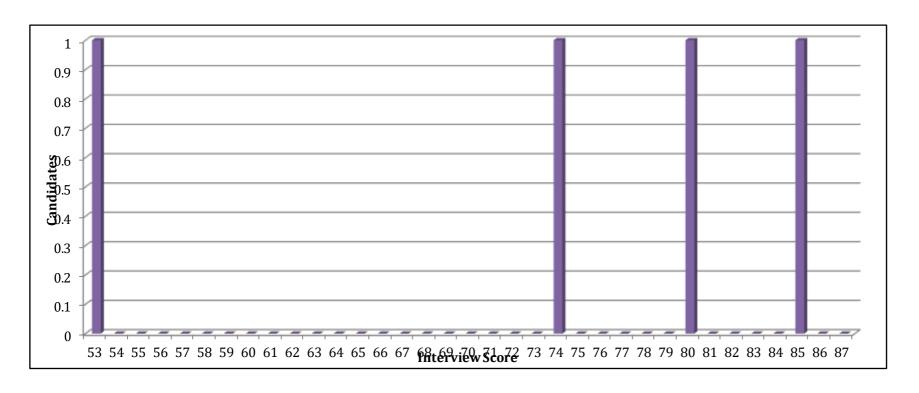




The graph below shows the distribution of final assessment scores awarded to **audiovestibular medicine** candidates assessed at interview in PHST 2023 ST3 recruitment round 2.

All scores here have been rounded to the nearest whole number; and only those candidates who received both a score for their submitted application form and performance at interview have been included here.

The number of applicants receiving a full assessment and final score was **4**; the split of appointable vs not-appointable assessments was **75%**: **25%**. Scores ranged from **52.9** – **84.80** (min and max possible were **16-100**). Mean and median averages achieved were **72.88** and **76.90** respectively.

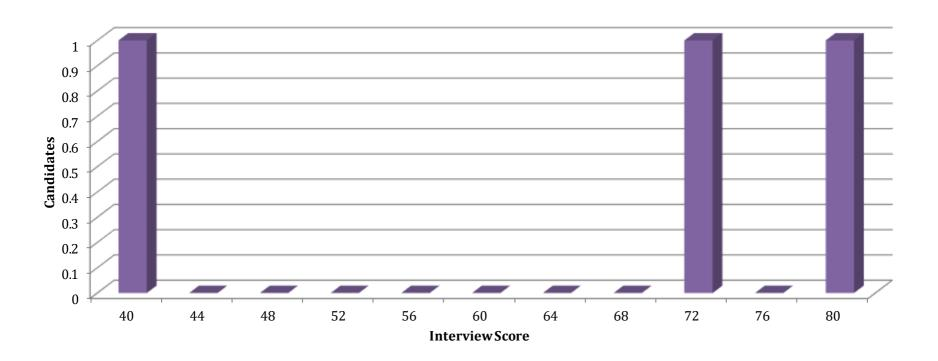




The graph below shows the distribution of final assessment scores awarded to **audiovestibular medicine** candidates assessed at interview in PHST 2023 ST3 recruitment round 1.

All scores here have been rounded to the nearest whole number; and only those candidates who received both a score for their submitted application form and performance at interview have been included here.

The number of applicants receiving a full assessment and final score was **3**; the split of appointable vs not-appointable assessments was **67%**: **33%**. Scores ranged from **40.1** – **80.50** (min and max possible were 16-100). Mean and median averages achieved were **64.20** and **72.00** respectively.

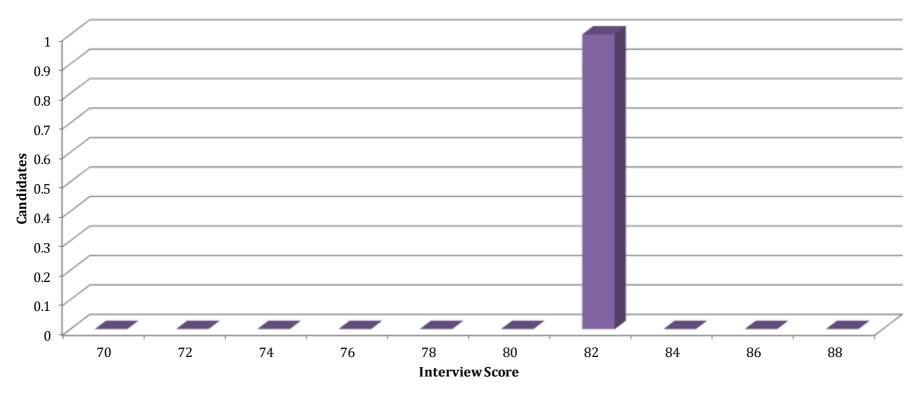




The graph below shows the distribution of final assessment scores awarded to **audiovestibular medicine** candidates assessed at interview in PHST 2022 ST3 recruitment round 2.

All scores here have been rounded to the nearest whole number; and only those candidates who received both a score for their submitted application form and performance at interview have been included here.

The number of applicants receiving a full assessment and final score was 1; the split of appointable vs not-appointable assessments was 100%: 0%. Scores ranged from 82.3 (min and max possible were 16-100.3). Mean and median averages achieved were 82.3 and 82.3 respectively.

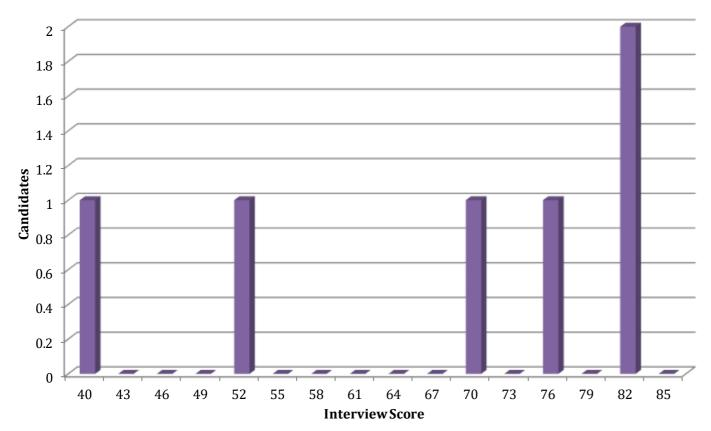




The graph below shows the distribution of final assessment scores awarded to **audiovestibular medicine** candidates assessed at interview in PHST 2022 ST3 recruitment round 1.

All scores here have been rounded to the nearest whole number; and only those candidates who received both a score for their submitted application form and performance at interview have been included here.

The number of applicants receiving a full assessment and final score was **6**; the split of appointable vs not-appointable assessments was **83%**: **17%**. Scores ranged from **40.15** – **82.95** (min and max possible were 16-100.3). Mean and median averages achieved were **68.09** and **74.88** respectively.





The graph below shows the distribution of final assessment scores awarded to **audiovestibular medicine** candidates assessed at interview in 2021 ST3 recruitment round 2.

All scores here have been rounded to the nearest whole number; and only those candidates who received both a score for their submitted application form and performance at interview have been included here.

The number of applicants receiving a full assessment and final score was 4; the split of appointable vs not-appointable assessments was **75%**: **25%**. Scores ranged from **33.3** – **64.84** (min and max possible were 16-104). Mean and median averages achieved were **54.84** and **60.61** respectively.

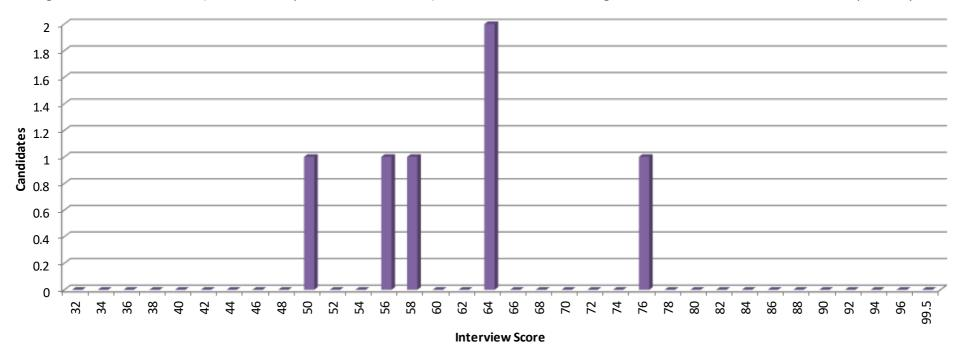




The graph below shows the distribution of final assessment scores awarded to **audiovestibular medicine** candidates assessed at interview in 2021 ST3 recruitment round 1.

All scores here have been rounded to the nearest whole number; and only those candidates who received both a score for their submitted application form and performance at interview have been included here.

The number of applicants receiving a full assessment and final score was **6**; the split of appointable vs not-appointable assessments was **83%: 17%**. Scores ranged from **51.58** – **77.66** (min and max possible were 16-100). Mean and median averages achieved were **62.97** and **62.20** respectively.

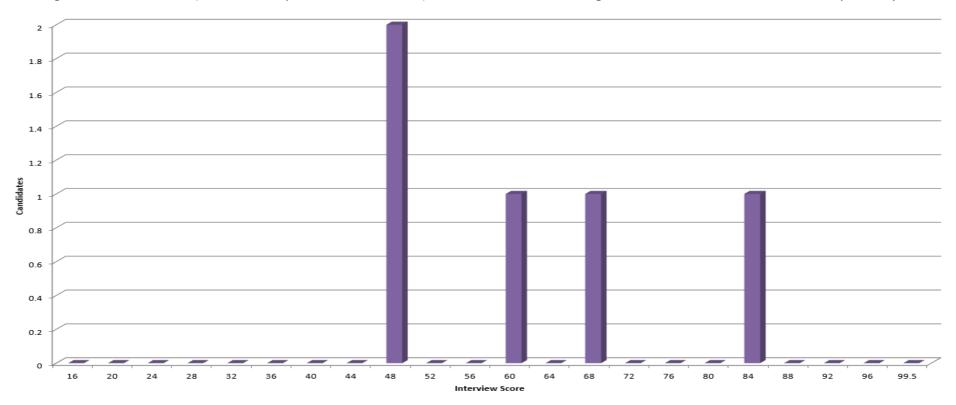




The graph below shows the distribution of final assessment scores awarded to **audiovestibular medicine** candidates assessed at interview in 2020 ST3 recruitment round 2.

All scores here have been rounded to the nearest whole number; and only those candidates who received both a score for their submitted application form and performance at interview have been included here.

The number of applicants receiving a full assessment and final score was **6**; the split of appointable vs not-appointable assessments was **60%**: **40%**. Scores ranged from **48.3** – **83.8** (min and max possible were **16**-104). Mean and median averages achieved were **62.02** and **59.7** respectively.

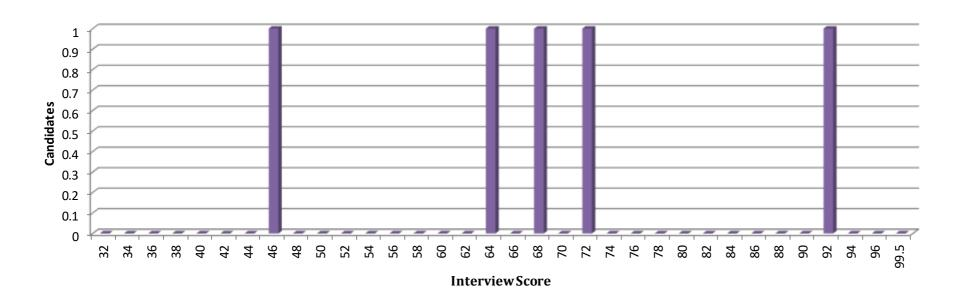




The graph below shows the distribution of final assessment scores awarded to **audiovestibular medicine** candidates assessed at interview in 2020 ST3 recruitment round 1.

All scores here have been rounded to the nearest whole number; and only those candidates who received both a score for their submitted application form and performance at interview have been included here.

The number of applicants receiving a full assessment and final score was **5**; the split of appointable vs not-appointable assessments was **80%: 20%**. Scores ranged from **47.85** – **94.15** (min and max possible were 16-100). Mean and median averages achieved were **70.08** and **69.05** respectively.

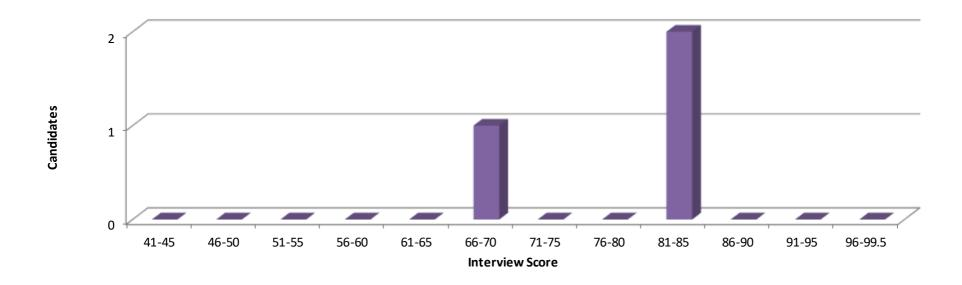




The graph below shows the distribution of final assessment scores awarded to **audiovestibular medicine** candidates assessed at interview in 2019 ST3 recruitment round 1.

All scores here have been rounded to the nearest whole number; and only those candidates who received both a score for their submitted application form and performance at interview have been included here.

The number of applicants receiving a full assessment and final score was 3; the split of appointable vs not-appointable assessments was **100%**: **0%**. Scores ranged from **69.40** – **84.90** (min and max possible were 16-100). Mean and median averages achieved were **78.38** and **80.85** respectively.

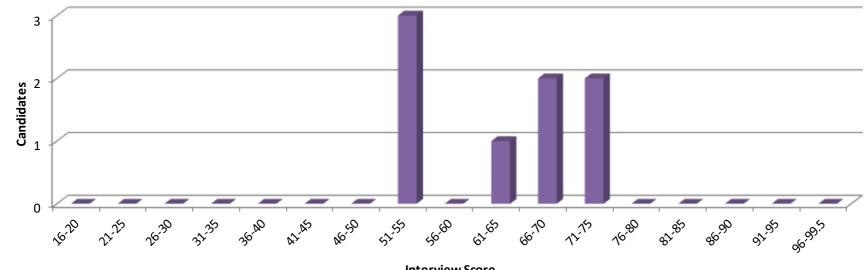




The graph below shows the distribution of final assessment scores awarded to audiovestibular medicine candidates assessed at interview in 2018 ST3 recruitment round 1.

All scores here have been rounded to the nearest whole number; and only those candidates who received both a score for their submitted application form and performance at interview have been included here.

The number of applicants receiving a full assessment and final score was 8; the split of appointable vs not-appointable assessments was 75%: 25%. Scores ranged from 51.7 – 72.05 (min and max possible were 16-100). Mean and median averages achieved were 62.33 and 63.45 respectively.



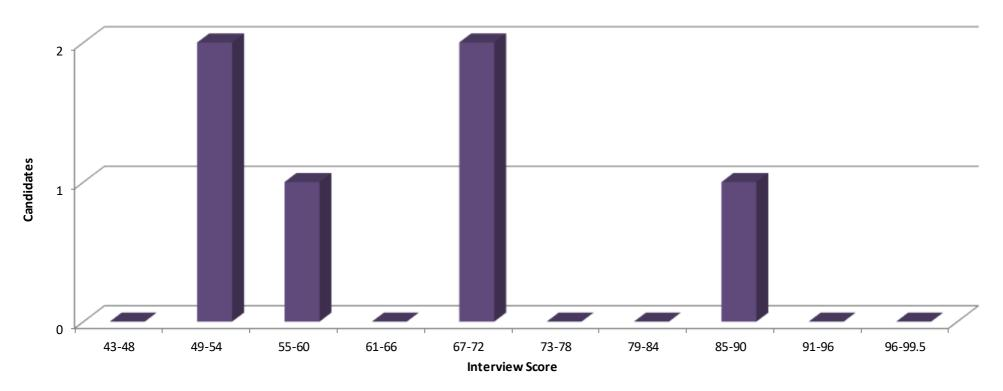
Interview Score



The graph below shows the distribution of final assessment scores awarded to **audiovestibular medicine** candidates assessed at interview in 2017 ST3 recruitment round 1.

All scores here have been rounded to the nearest whole number; and only those candidates who received both a score for their submitted application form and performance at interview have been included here.

The number of applicants receiving a full assessment and final score was 6; the split of appointable vs not-appointable assessments was 67%: 33%. Scores ranged from 51.55 – 87.25 (min and max possible were 16-99.5). Mean and median averages achieved were 65.34 and 63.35 respectively.

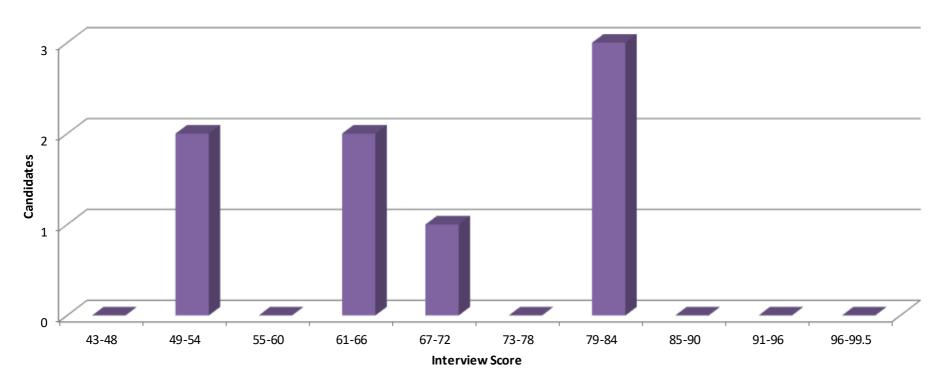




The graph below shows the distribution of final assessment scores awarded to **audiovestibular medicine** candidates assessed at interview in 2016 ST3 recruitment round 1.

All scores here have been rounded to the nearest whole number; and only those candidates who received both a score for their submitted application form and performance at interview have been included here.

The number of applicants receiving a full assessment and final score was 8; the split of appointable vs not-appointable assessments was **75%**: **25%**. Scores ranged from **50.7** – **81.25** (min and max possible were 16-99.5). Mean and median averages achieved were **67.81** and **68.6** respectively.





The graph below shows the distribution of final assessment scores awarded to **audiovestibular medicine** candidates assessed at interview in 2015 ST3 recruitment round 1.

All scores here have been rounded to the nearest whole number; and only those candidates who received both a score for their submitted application form and performance at interview have been included here.

The number of applicants receiving a full assessment and final score was 8; the split of appointable vs not-appointable assessments was 62.5%: 37.5%. Scores ranged from 45.10 – 77.20 (min and max possible were 16-99.5). Mean and median averages achieved were 64.76 and 75.175 respectively.

